# LED Dome lights & Signal Lights - Model 412

### PRODUCT INFORMATION

**Description** 12-48V Clear LED Dome Light with 7"

Bare Leads & Switch, No Timer

 Height
 57.15 mm / 2.25 in

 Width
 165.10 mm / 6.5 in

 Depth
 27.69 mm / 1.09 in

ShapeRectangularOuter Lens MaterialPolycarbonate

Outer Lens Color Clear

Housing Material Polycarbonate

Housing Color Black

**Mounting Hardware** (x2) M4-0.7 x 16 Mounting Bolts

Description

Mounting Type Low Profile Mount

Minimum Operating -40 °C / -40 °F

Temperature

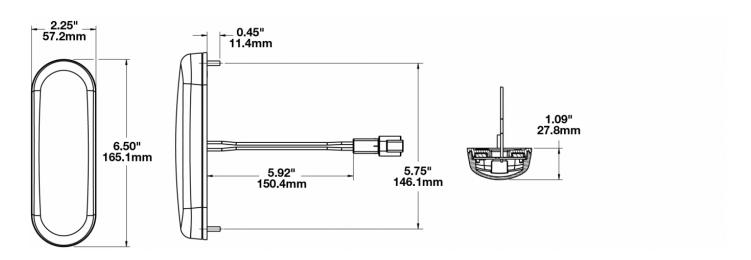
**Maximum Operating**  $65 \, ^{\circ}\text{C} \, / \, 149 \, ^{\circ}\text{F}$ 

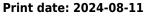
**Temperature** 

Connector or Wiring7" Bare LeadsProduct Weight0.33 lbs / 0.15 kgsShipping Weight5.40 lbs / 2.45 kgs



### **PRODUCT DIMENSIONS**







# LED Dome lights & Signal Lights - Model 412

### **ELECTRICAL SPECIFICATIONS**

Input Voltage12-48V DCRed WirePositiveBlack WireNegative

**Current Draw** 0.10A to 0.13A @ 12V DC

0.055A to 0.08A @ 24V DC 0.045A to 0.07A @ 36V DC 0.045A to 0.07A @ 48V DC

#### **REGULATORY STANDARDS COMPLIANCE**







Buy America Standards Eco Friendly IEC IP67 UL Recognized

### PHOTOMETRIC SPECIFICATIONS

Nominal LED Color 5000 K

Temperature

**Beam Pattern(s)** Interior - Dome Light

### **APPLICATIONS**













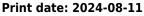














# LED Dome lights & Signal Lights - Model 412

### **PRODUCT WARNINGS**

For California residents:

▲ WARNING: Cancer and reproductive harm - www.P65Warnings.ca.gov.

AVERTISSEMENT: Cancer et effet nocif sur la reproduction - www.P65Warnings.ca.gov.

### **RELATED PRODUCTS**





Signal Light



Part Number 0442511 12-48V Clear LED Dome Light with 7" Bare Leads, No Switch, No Timer



0443301 12-48V Clear LED Dome Light with Deutsch Connector, Switch & 60 Minute Timer

**Part Number** 

